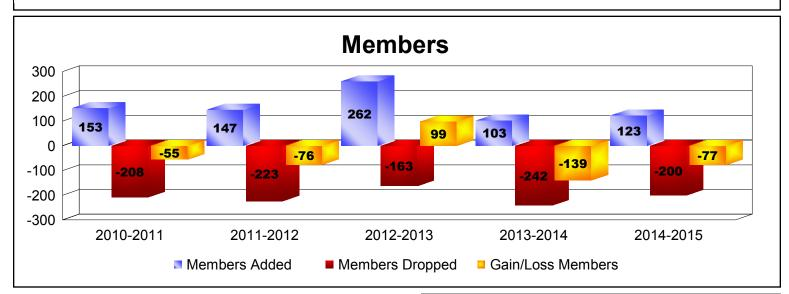
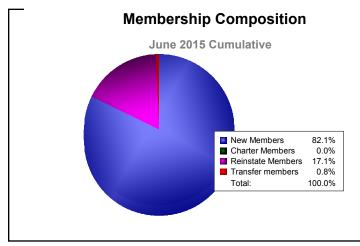
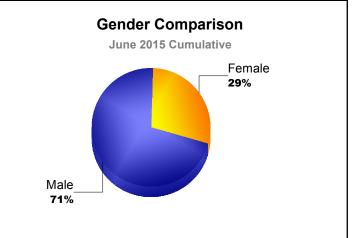
District 32 A

Year	New Clubs	Dropped Clubs	Gain/ Loss Clubs	New Members	Charter Members	Reinstate Members	Transfer Members	Total Member Added	Total Members Dropped	Gain/ Loss Members
2010-2011	2	0	2	88	47	15	3	153	-208	-55
2011-2012	0	-3	-3	99	33	9	6	147	-223	-76
2012-2013	2	-3	-1	192	43	25	2	262	-163	99
2013-2014	0	-2	-2	84	5	4	10	103	-242	-139
2014-2015	0	-4	-4	101	0	21	1	123	-200	-77
Average	1	-2	-2	113	26	15	4	158	-207	-50
Clubs										
-4	2010-2011		2011-2012		2012-2013		2013-2014		2014-2015	
New Clubs Dropped Clubs Gain/Loss Clubs								bs		







MBR0065